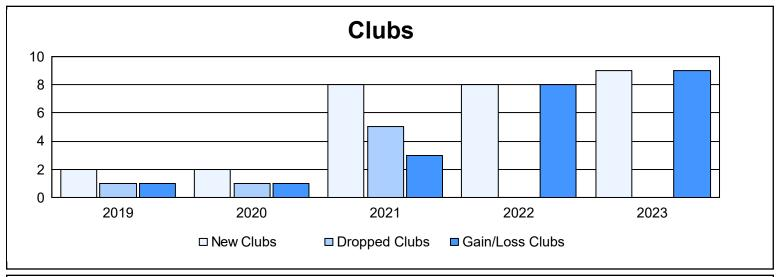
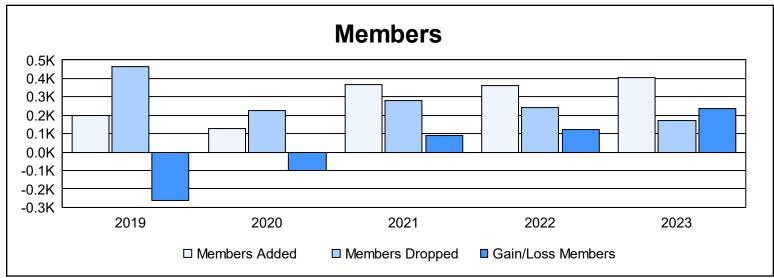
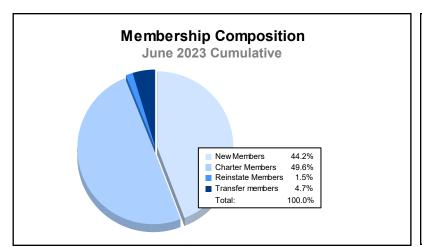
District 412 A

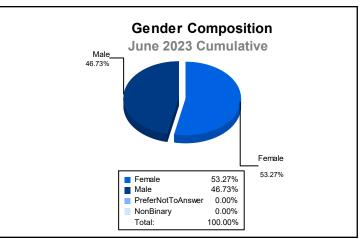
As of June 2023 Cumulative

Year	New Clubs	Dropped Clubs	Gain/ Loss Clubs	New Members	Charter Members	Reinstate Members	Transfer Members	Total Member Added	Total Members Dropped	Gain/ Loss Members
2018-2019	2	1	1	109	58	27	6	200	462	-262
2019-2020	2	1	1	54	51	13	9	127	228	-101
2020-2021	8	5	3	149	200	7	13	369	280	89
2021-2022	8	0	8	164	189	8	3	364	243	121
2022-2023	9	0	9	180	202	6	19	407	172	235
Average	6	1	4	131	140	12	10	293	277	16









MBR0065 Page 2 of 2 5/10/2024 0:28:06PM